ALAMEDA COUNTY

Social Services Agency


July 2016 MONTHLY REPORT



To promote the economic and social well-being of individuals, families, neighborhoods and communities.

Our agency is comprised of over 2,400 individuals working collectively and in partnership with community based organizations to serve the needs of the community.



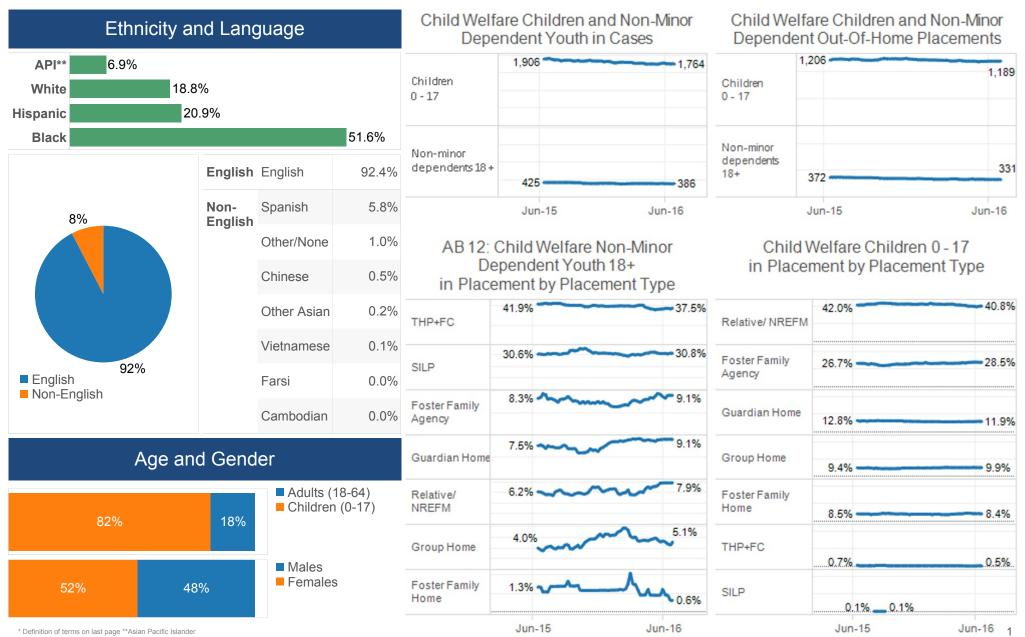


Data used for this report is from June 2016 unless otherwise noted



Child Welfare

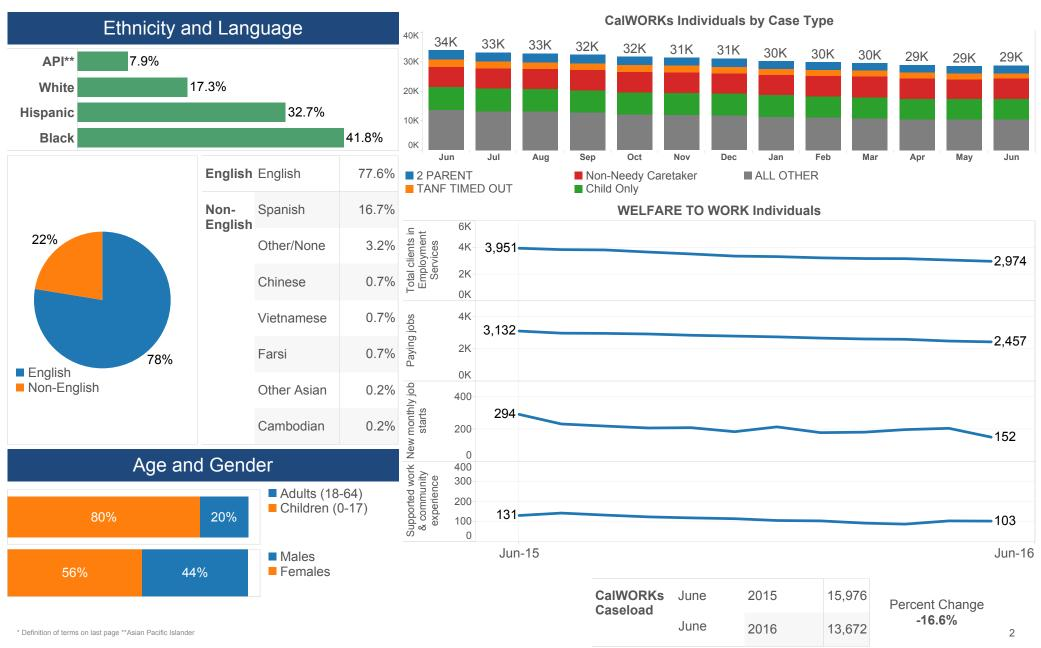
Child Welfare (CW) provides services to improve the lives of children and families in Alameda County by serving children and youth who have experienced, or are at risk of experiencing, abuse or neglect.



CalWORKs

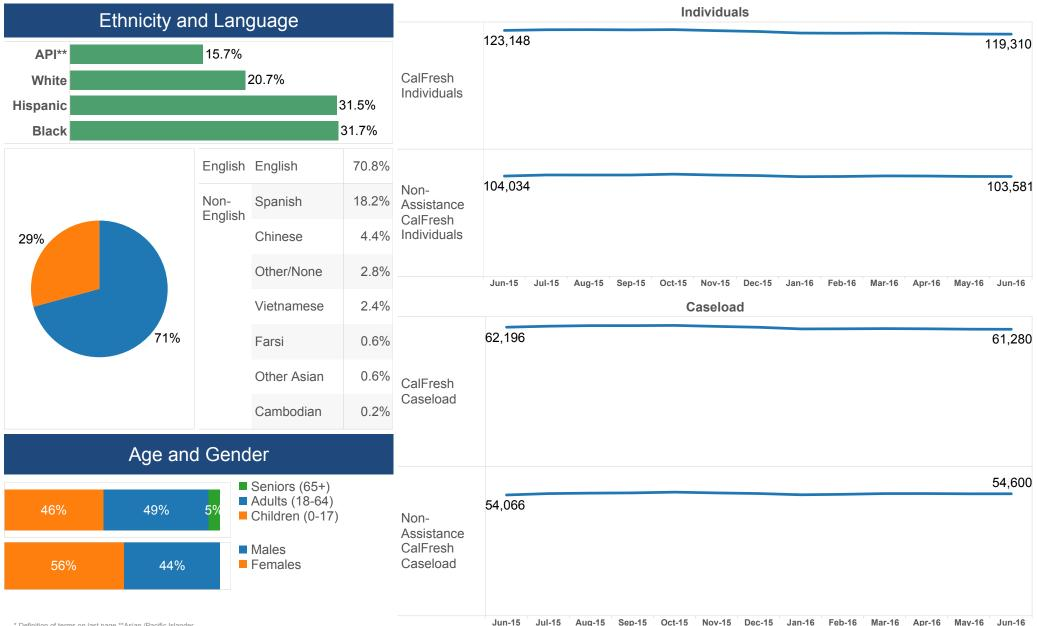
July 2016

The California Work Opportunity and Responsibility to Kids (CalWORKs) Program provides time-limited cash aid, employment and employment support services to eligible adults with children.



CalFresh

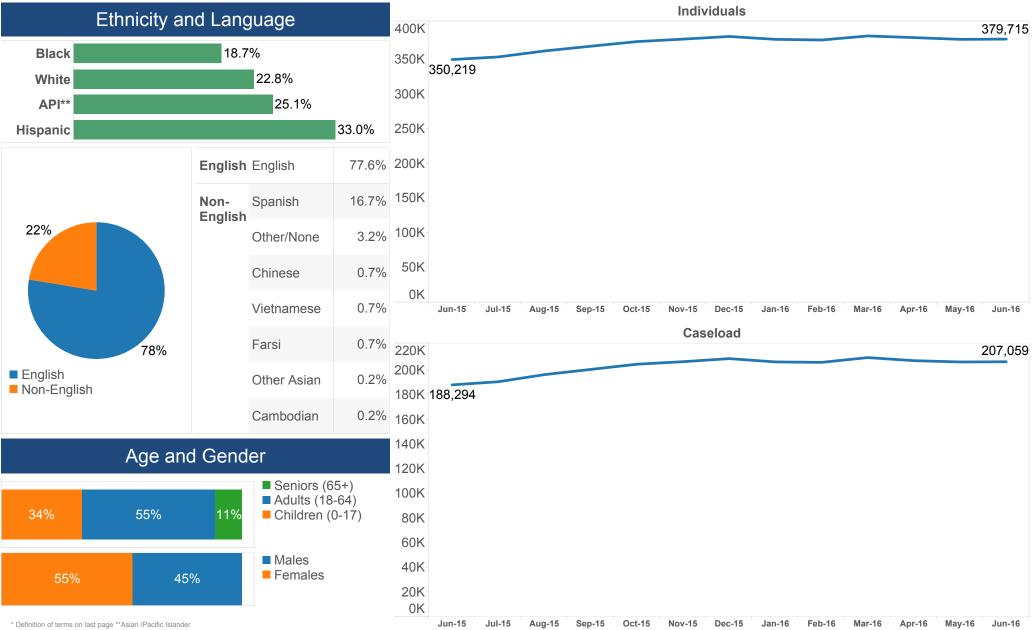
CalFresh (formerly known as Food Stamps) is California's version of the Federal Supplemental Nutrition Assistance Program (SNAP). The CalFresh Program helps to improve the health and well-being of qualified households and individuals by providing them a means to meet their nutritional needs.



* Definition of terms on last page **Asian /Pacific Islander

3

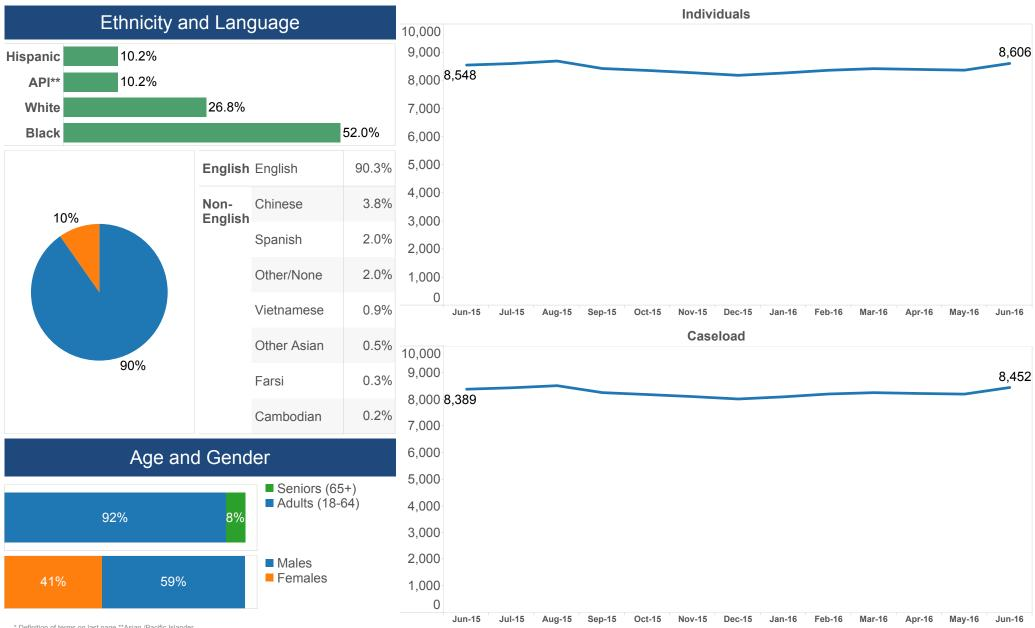
Medi-Cal



Medi-Cal (MC) provides coverage for comprehensive medical services for low-income children, families, seniors, and persons with disabilities.

General Assistance

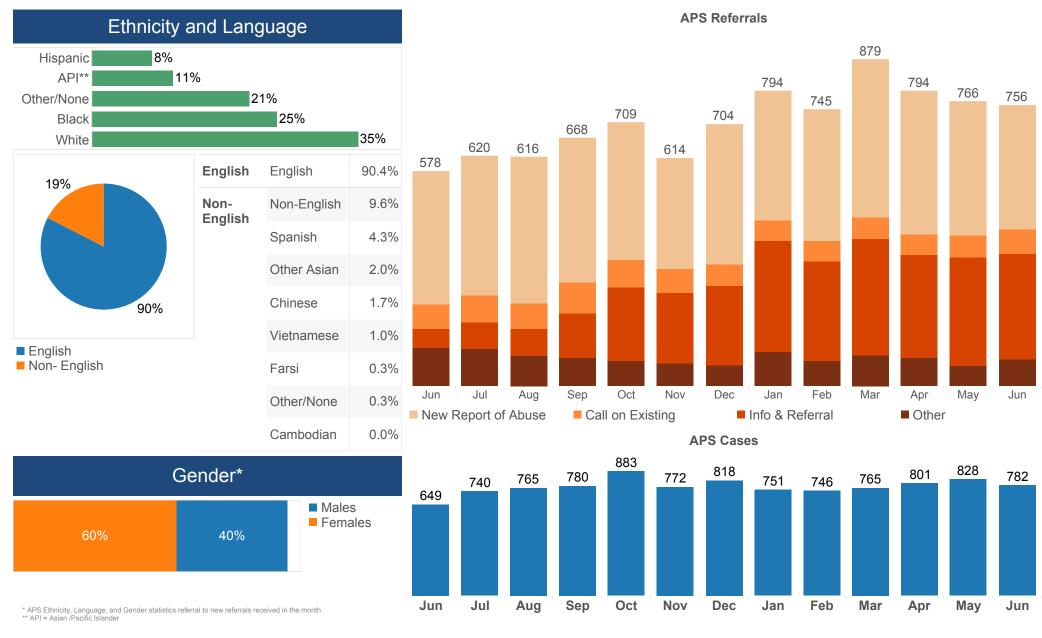
General Assistance (GA) provides cash aid to indigent adults and emancipated minors who are legal residents of Alameda County and who have no other means of support.



* Definition of terms on last page **Asian /Pacific Islander

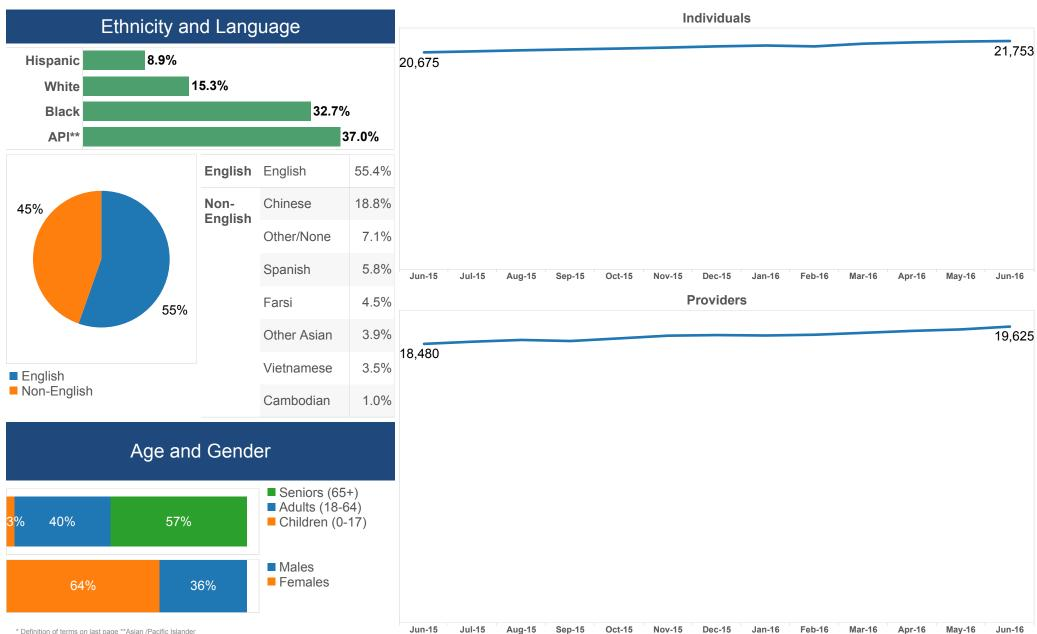
Adult Protective Services

Alameda County Division of Adult Protection (DAP) consists of Adult Protective Services (APS), Office of the Public Guardian-Conservator (PG/PC), and the Public Administrator's Office (PA). Together these programs provide a continuum of services that form a safety net for vulnerable adults.



In-Home Supportive Services

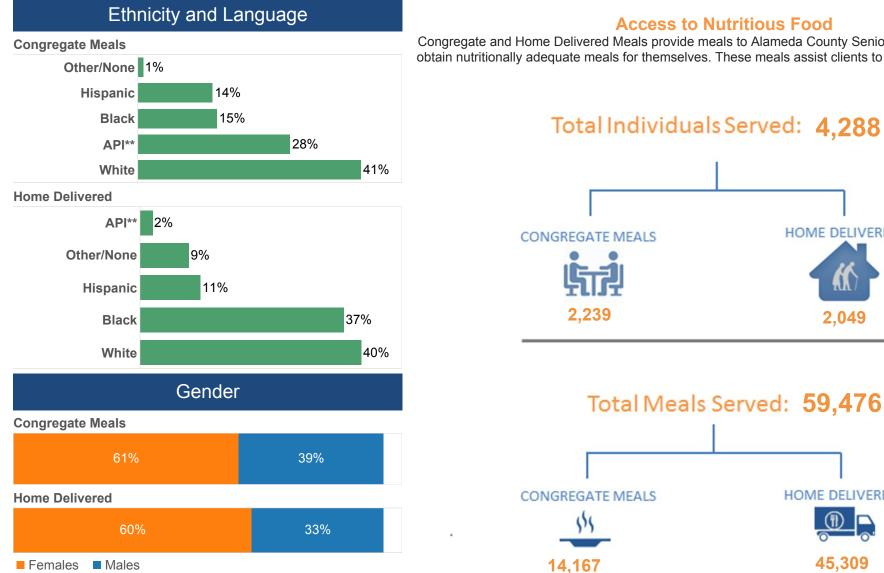
IHSS provides homecare for the elderly and persons with disabilities to support them in their own homes and communities, rather than placing them in more restrictive and expensive institutional care settings.



7

Area Agency on Aging

The Alameda County Area Agency on Aging (AAA) prevents isolation, premature institutionalization, abuse, and negative health outcomes for seniors. In partnership with County-based adult services programs and a wide network of community-based organizations, the AAA provides a continuum of care that is both responsive to seniors' needs and flexible in design.



Access to Nutritious Food

Congregate and Home Delivered Meals provide meals to Alameda County Seniors who cannot prepare or obtain nutritionally adequate meals for themselves. These meals assist clients to maintain a nutritious diet.

HOME DELIVERED

2,049

HOME DELIVERED

45.309

Demograp	hics b	y Pr	ogra	m - I	ndivi	dual	S						July	2016
	Medi-Cal		CalFresh		CalWORKs		IHSS		General Assistance		Child W		/elfare	
Total Persons	<u>379,715</u>		<u>119,310</u>		28,830		21,753		8,606		2,152 All Cases		<u>1,520</u> In Care	
Seniors (65+)	42,386	11%	6,277	5.3%	11	0.04%	12,330	57%	674	7.8%				
Senior Males	16,801	4.4%	2,584	2.2%		0.03%	3,695	17.0%	257	3.0%				
Senior Females	25,585	6.7%	3,693	3.1%		0.01%	8,635	39.7%	417	4.8%				
Adults (18-64)	209,564	55%	58,175	49%	5,718	20%	8,669	40%	7,929	92%	388	18%	331	22%
Adult Males	90,399	23.8%	22,897	19%	1,165	4.0%	3,687	17%	4,855	56%	138	6.4%	121	8.0%
Adult Females	119,165	31.4%	35,278	30%	4,553	15.8%	4,982	23%	3,074	36%	250	12%	210	14%
Children (0-18)	127,765	34%	54,859	46%	23,101	80%	754	3%	3	0.03%	1,764	82%	1,189	78%
Child Males	64,834	17.1%	27,543	23.1%	11,520	40.0%	513	2.4%		0.0%	888	41.3%	605	39.8%
Child Females	62,931	16.6%	27,316	22.9%	11,581	40.2%	241	1.1%	2	0.02%	876	40.7%	584	38.4%
Ethnicity														
API	95,357	25.1%	18,715	15.7%	2,286	7.9%	8,040	37.0%	882	10.2%	148	6.9%	80	5.3%
Black	70,891	18.7%	37,821	31.7%	12,059	41.8%	7,121	32.7%	4,479	52.0%	1,111	51.6%	850	55.9%
Hispanic	125,429	33.0%	37,582	31.5%	9,429	32.7%	1,946	8.9%	879	10.2%	449	20.9%	285	18.8%
Native American	1,099	0.3%	464	0.4%	65	0.2%	58	0.3%	55	0.6%	39	1.8%	30	2.0%
White	86,548	22.8%	24,717	20.7%	4,990	17.3%	3,327	15.3%	2,308	26.8%	404	18.8%	274	18.0%
Other/None	392	0.1%	12	0.01%	1	0.003%	1,261	5.8%	3	0.03%	1	0.05%	1	0.1%
Language														
English	241,872	63.7%	84,455	70.8%	22,371	77.6%	12,053	55.4%	7,770	90.3%	1,988	92.4%	1,418	93.3%
Non-English	137,843	36.3%	8,422	29.2%	6,459	22.4%	9,700	44.6%	836	9.7%	164	7.6%	102	6.7%
Cambodian	555	0.1%	49	0.2%	49	0.2%	218	1.0%	15	0.2%		0%		0.0%
Chinese	29,824	7.9%	1,259	4.4%	215	0.7%	4,083	19%	327	3.8%	10	0.5%	3	0.2%
Farsi	1,881	0.5%	182	0.6%	195	0.7%	976	4.5%	26	0.3%	1	0.0%	1	0.1%
Spanish	81,654	21.5%	5,258	18.2%	4,827	16.7%	1,251	5.8%	175	2.0%	124	5.8%	81	5.3%
Vietnamese	8,845	2.3%	693	2.4%	208	0.7%	771	3.5%	75	0.9%	3	0.1%		0.0%
Other Asian	4,402	1.2%	171	0.6%	56	0.2%	852	3.9%	47	0.5%		0.2%	4	0.3%
Other/None	10,683	2.8%	810	2.8%	909	3.2%	1,549	7.1%	171	2.0%	21	1.0%	13	0.9%

Individual	s by Pr	ogram a	nd City	/ of Re	siden	се									July	2016
			Individuals*		Medi-Cal		CalFresh		CalWORKs		IHSS		General Assistance		Child Welfare	
Location	City Population	% of County	Clients	% of Pop	Clients	% of Pop	Clients	% of Pop	Clients	% of Pop	Clients	% of Pop	Clients %	of Pop	Clients	% of Pop
North County	646,269	40.5%	186,460	28.9%	177,229	27.4%	67,911	10.5%	17,467	2.7%	12,275	1.90%	5,843	0.9%	693	0.11%
Oakland	410,603	25.8%	151,766	37.0%	144,107	35.1%	58,655	14.3%	15,545	3.8%	10,022	2.44%	5,142	1.3%	602	0.15%
Berkeley	118,780	7.4%	14,801	12.5%	13,941	11.7%	4,205	3.5%	895	0.8%	1,197	1.01%	468	0.4%	38	0.03%
Alameda	76,638	4.8%	13,956	18.2%	13,503	17.6%	3,659	4.8%	740	1.0%	781	1.02%	163	0.2%	39	0.05%
Albany	18,565	1.2%	2,937	15.8%	2,842	15.3%	559	3.0%	151	0.8%	78	0.42%	10	0.1%	4	0.02%
Piedmont	11,113	0.7%	513	4.6%	495	4.5%	72	0.6%	3	0.03%	34	0.31%	5	0.0%	2	0.02%
Emeryville	10,570	0.7%	2,487	23.5%	2,342	22.2%	762	7.2%	134	1.3%	163	1.54%	55	0.5%	8	0.08%
Tri-City	343,499	21.5%	62,564	18.2%	60,713	17.7%	13,544	3.9%	2,832	0.8%	3,729	1.09%	726	0.2%	163	0.05%
F remont	226,551	14.2%	35,620	15.7%	34,578	15.3%	7,310	3.2%	1,451	0.6%	2,116	0.93%	470	0.2%	86	0.04%
Union City	72,744	4.6%	17,222	23.7%	16,754	23.0%	3,920	5.4%	847	1.2%	1,104	1.52%	155	0.2%	55	0.08%
Newark	44,204	2.8%	9,722	22.0%	9,382	21.2%	2,314	5.2%	534	1.2%	509	1.15%	101	0.2%	22	0.05%
Central Cou	326,170	20.5%	112,370	34.5%	108,373	33.2%	31,453	9.6%	6,964	2.1%	4,689	1.44%	1,710	0.5%	374	0.11%
Hayward	152,889	9.6%	62,989	41.2%	60,700	39.7%	18,464	12.1%	4,307	2.8%	2,473	1.62%	1,130	0.7%	202	0.13%
San Leandro	88,441	5.5%	33,055	37.4%	31,887	36.1%	9,079	10.3%	1,917	2.2%	1,496	1.69%	413	0.5%	105	0.12%
Castro Valley	61,388	3.8%	9,145	14.9%	8,847	14.4%	2,031	3.3%	375	0.6%	398	0.65%	92	0.1%	43	0.07%
San Lorenzo	23,452	1.5%	7,181	30.6%	6,939	29.6%	1,879	8.0%	366	1.6%	322	1.37%	75	0.3%	24	0.10%
Valley	216,684	13.6%	24,028	11.1%	23,415	10.8%	5,074	2.3%	1,153	0.5%	940	0.43%	263	0.1%	92	0.04%
Livermore	85,990	5.4%	12,647	14.7%	12,284	14.3%	3,163	3.7%	758	0.9%	355	0.41%	169	0.2%	56	0.07%
Pleasanton	74,850	4.7%	6,073	8.1%	5,967	8.0%	905	1.2%	173	0.2%	262	0.35%	44	0.1%	14	0.02%
Dublin	55,844	3.5%	5,308	9.5%	5,164	9.2%	1,006	1.8%	221	0.4%	323	0.58%	50	0.1%	22	0.04%
Other	61,947	3.9%	10,091	16.3%	9,979	16.1%	1,316	2.1%	409	0.7%	113	0.18%	64	0.1%	828	1.34%
County Total	1,594,569	100.0%	395,616	24.8%	379,715	23.8%	119,310	7.5%	28,830	1.8%	21,753	1.36%	8,606	1%	2,150	0.13%

Source: California Department of Finance, Demographic Research Unit, California State Census Data, City/County Population Estimates 2015; Alameda County Social Services Agency, CALWIN Data Extra d MR0009E, Geographic Information and Census Trade Extraded Agency, CALWIN Data Extra d MR0009E,

* These are individuals receiving aid from one or more county programs, listed by cityo fresidence. This total does not include Adult & Aging, or add up to the total of all seven programs because individuals my be enrolled in serveral programs.

Definition and Terms

Revised 8/4/16

	Child Welfare								
Placement Definitions									
Transitional Housing Program for Non- Minor Dependents in extended foster care	Transitional Housing Program for Non-Minor Dependents in extended foster care								
SILP	Supervised Independent Living Placement								
Guardian Home	Placement with court appointed legal guardian								
Relative/NREFM	Relative / Non Relative Extended Family Member								
Group Home	24-Hour staffed residential and/or treatment facility for foster youth								
Foster Family Agency	An agency that provides foster homes through a network of providers they supervise; licensed through Community Care Licensing								
Foster Family Home	County sponsored foster care home								
	CalWORKs								
Two Parent Families	Families with children living in the home with two non-disabled, natural or adoptive parents								
Non-Needy Caretaker	Families with children living in the home whose natural or adoptive parents are ineligible or excluded from receiving assistance.								
TANF Timed-Out	Families with children living in the home whose parents are ineligible for receiving assistance because an adult head-of-household or spouse of a head-of-household has received Federal TANF assistance for a tota of 48 cumulative months								
Child Only	Families with children living in the home whose parents are ineligible for receiving assistance								
Total clients in Welfare to Work	All active CalWORKs adults who have been registered into the Welfare to Work (WTW) program. WTW is the mandatory employment and training program for CalWORKs adults. Clients must register for WTW unless exempted for a condition that prevents them from working. Not all registered WTW clients are actively engaged in the program, as they may be scheduled for activities that have not yet begun, between activities, or non-compliant prior to sanction.								
Supported work & community experience	Includes public or private sector employment, under the close supervision of the activity provider, that help provide basic job skills, and can help lead to eventual unsubsidized employment.								
Paying jobs	Includes unsubsidized and subsidized self-employment, public and private sector jobs								
	<u>CalF resh</u>								
Non Assistance CalFresh Individuals	Client receives CalFresh assistance but does not receive a monthly cash grant under the California Work Opportunity and Responsibility to Kids (CalWORKs) program or other state-funded program								
All CalFresh Individuals	All clients receiving CalFresh								
Non Assistance CalFresh Caseloads	A CalFresh case in which none or less than all household members receives public assistance (e.g. cash benefit through CalWORKs).								
All CalFresh Caseloads	All cases receiveing CalFresh								